Complexation and Extraction Studies of 2-[(Benzothiazolyl) azo]-4-benzylphenol with Cd⁺² Ion

Shawket.K.Jawad Fawzi.Y.Waday **Ghosoon.F.Hameed** Department of chemistry, college of education for girls, Kufa University

Abstract

The extraction method shows optimum pH of extraction was (pHex= 9), and the reaction of complexation need $50 \mu g^2 Cd^{+2}$ ion (8.89×10-5M) in aqueous solution to give higher distribution ratio and more stable complex, shaking time necessary to reach equilibrium was (10minutes), as well as stoichiometry studies show the more probable structure of complex extracted was (1:1) (Metal:Ligand) [Cd⁺²(BTABP)(Cl⁻)], organic solvent effect was study demonstrate there is no linear relation between dielectric constant (ɛ) of organic solvent and distribution ratio (D), but there is an effect for organic solvent structure to participate in the formation of complex, effect of temperature on extraction method shows that reaction between ligand (BTABP) and Cd⁺² ion was endothermic reaction and the enthalpy of extraction $\Delta Hex = 0.0087$ KJ.mol-1 Gibb, Free energy $\Delta Gex = 52.4$ KJ.mol-1 and entropy $\Delta Sex = 157.4$ KJ.mol-1, synergism effect shows participate one molecule of TBP in each molecule of complex formed and effect to enhanced distribution ratio (D) [Cd⁺²(BTABP)(Cl⁻)(TBP)].

الخلاصة

در اسة الاستخلاص بينت إن قيمة الدالة الحامضية المثلى للاستخلاص كانت (pHex= 9) وان تفاعل التعقيد يحتاج إلى 50µg من ايونات الكادميوم (M 5-10×8.89) في المحلول المائي ليعطي أعلى قيمة لنسبة التوزيع (D) ومعقد أكثر استقراراً. زمن الرج اللازم للوصول إلى حالة التوازن كانت (١٠ دقائق) وكذلك در آسة تركيب المعقد أوضحت إن تركيب المعقد الأكثر احتمالاً المستخلص كان (١:١) (فلز : أيكاند) [(-Cd+2(BTABP)(Cl). در اسة تأثير المذيب العضوي بينت انه لا توجد علاقة خطية بين ثُابت العزل الْكَهربْ الله (ع) وقيم نسب التوزيع (D) ولكن هناك تأثير لتركيب المذيب ومشاركة المذيب العضوي في تكوين المعقد ، أما تأثير درجة الحرارة على عملية الأستخلاص فقد أوضحت الدراسة إن التفاعل بين الليكاند (BTABP) وايونات الكادميوم Cd+2 كان التفاعل ماص للحرارة Endothermic وان انثالبي الاستخلاص كان AHex=0.0087 KJmole-1 وان الطاقة الحرة للاستخلاص كانت ΔGex = -52.4 KJ mole-1 أما قيمة انتروبي للاستخلاص ΔSex= 157.4 Jk-1mole-1 أما تأثير المشاركة Synergism فقد بينت الدر إسة إن هُناك جزيئة واحدة من TBP تشترك في تركيب المعقد المستخلص والتي تسبب في ارتفاع قيم نسب التوزيع (D) [(Cd+2(BTABP)(Cl-)(TBP)].

Introduction

Dependence on selectivity and sensitivity of azo compound for spectrophotometric determination and extraction of transition metal cations, Mohamed et al. (2001) prepared a new ligand 2-[2-benzimidazolylazo]-4acetamidophenol and its complex with Fe (III), Co (II), Ni (II), Cu (II), Zn (II) and Cd (II)[1].Beniamin et al. studies the comparison of extraction Zn (II) and Ni (II) complexes by use 1-Octylimidazole and 1-Octyl-4 methylimidazole[2]. Lucienes et al. used 4-(2-thiazolylazo)-resorcinol (TAR) for spectrophotometric determination of chromium in steel [3]. Ibrahim et al. (2006) prepared a new imidazole ligand benzo (15-crown-5)-14 imidazole [4, 5, f] phenanthroline and studied the characterization of its complex, with Co (II), Ni (II) and Cu (II)[4]. SAN and Chlttaran (2001) study the reactivity of cis RuCl2 fragments in N,N-Chelators (TaiM=1-methyl-2-(p-Ru(pph3)2 (TaiMe)Cl2 with tolylazo)imidazole)[5]. Ibtihaj (2005) synthesized a new imidazole ligand 2-[(4-Carboxymetheylphenyl)azo]-4,5-diphenyl imidazole and studied the extraction of Cu (II) and Ag (I) by solvent extraction method[6]. Alaa (2006) synthesized a new imidazole ligand 2-[a-Naphthylazo]-4,5-diphenyl imidazole and studied the extraction of Cu (II) and Ag (I) by this ligand according to solvent method[7]. REDDY et al. (2003) used Benzildithiosemicarbazone (BDTSC) as sensitive and selective analytical reagent for the extractive spectrophotometric determination of copper (II), this reagent react with Cu (II) in which is the range of pH 1-7 to formed yellowish complex[8], Ruijnen et al. (2006) synthesized A chiral complex salen Zn (II) and studied characterized coordination with imidazole derivatives by uv-vis. Spectrophotometric titration and CD spectroscopy[9]. Zainab (2006) synthesized a new imidazole ligand 2-[(4-Chloro-2-methoxyphenyl)azo]-4,5diphenyl imidazole and studied complexation and extraction of Zn (II), Cd (II) and Hg (II)[10]. Won et al. (2002) synthesized a new polystyrene divinyl benzene resin containing 2-(2-Thiazolylazo)-5-dimethyl aminophenol (TAM) functional groups has studied its sorption behavior for nineteen metal ions, including Zr (IV), Hf (V), V (VI) and investigated by batch and column method[11], Maria (2006) studied the solvent extraction of trivalent lanthanides (La, Nd, Eu, Ho, Lu) with mixture of the chelating extractant 1-(2-Thienyl)-4,4,4-trifluoro-1,3butane dionethenoyl trifluoro acetone (HTTA) or 4-benzoyl-3-methyl-1-phenyl-2pyrazoline-5- or (HP) and 4-(2-pyridylazo)-resorcin (PAR) in CHCl3 was studied[12].

2. Experimental

2.1. Apparatus and standard solutions

Shimadzu (UV-100-02) spectrophotometer single beam and (UV-1200) double beam spectrophotometer, Japan used for all absorption and spectrum measurement, for pH measurement, used (HANNA pH-meter).

All reagents and solvents were obtained from commercial sources and used as received. The ligand 2-[Benzothiazolylazo]-4-benzylphenol (BTABP) synthesized as in the thesis[13], (1mg/ml) solution of Cd+2 ion was prepared by dissolving (0.1631gm) of CdCl2 dried at (110°C) in water contain (2ml) of conc. HCl and dilute the solution to (100ml) by distilled water in volumetric flask, all other working solutions of Cd+2 ion are prepared by dilution with distilled water, ligand solution (1×10-2M) prepared by dissolving (0.345gm) in (100ml) of chloroform in volumetric flask, all other ligand solutions prepared by dilution with chloroform. For spectrophotometric determination of Cd+2 ion in aqueous phase needful prepared ($1 \times 10-2M$) stock solution of dithizone by dissolved (0.0256gm) in (10ml) of CCl4 in volumetric flask, working solution ($1 \times 10-4M$) prepared by dilution with CCl4.

2.2. General procedure

5 ml aqueous solution contain quantity of Cd+2 ion, shaking for suitable time with (5ml) of ligand (BTABP) dissolved in organic solvent at fixed concentration in optimum value of pH, at last separate aqueous phase from organic phase, afterward determine remainder quantity of Cd+2 ion in aqueous phase as well as transferred quantity by followed spectrophotometric determination method[14], after that calculate distribution ration (D).

3. Results and Discussion

3.1. Effect of pH on extraction methods

Extracted 30 µg Cd+2 ($5.34 \times 10-5$ M) in (5ml) aqueous phase at different pH (4-12) by 5 ml of ligand (BTABP) dissolved in chloroform at ($1 \times 10-4$ M), after shaking these two phases for (10 minutes) then separate these two layers and determined remainder quantity in aqueous phase and transferred quantity to the organic phase by followed procedure in [14], after that calculate the distribution ratio (D) as the result in Figure (1).

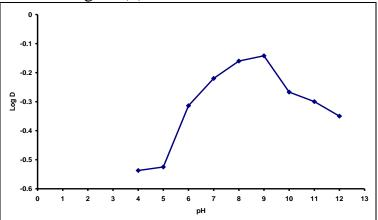
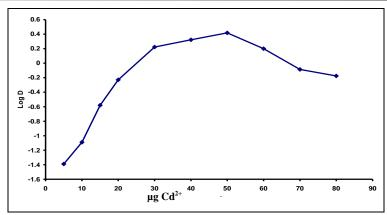


Figure (1): Effect of pH on the extraction of Cd+2 ions

The results in Figure (1) demonstrate the optimum pH for extraction was (pHex= 9) which is giving higher value of distribution ratio (D).

3.2. Effect of metal ions concentration on extraction methods

Extracted Cd+2 ion from (5ml) aqueous phase contain different concentration of Cd+2 ion $(5\mu g - 80\mu g)$ (8.89×10-6M – 1.42×10-4M) at (pHex= 9) by (5ml) ligand (BTABP) dissolved in chloroform at (1×10-4M) after shaking these two layers for (10 minutes) separate organic phase from aqueous phase and determine Cd+2 ion in aqueous phase and organic phase by using the method in [14] and calculate distribution ratio (D) as in Figure (2).



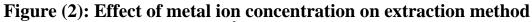


Figure (2) illustrate $50\mu g \text{ Cd}^{+2}$ was the optimum concentration of metal ion which is giving higher distribution ratio (D).

3.3. Effect of Shaking Time

Extracted 50 μ g Cd⁺² (8.89×10-5 M) in (5ml) aqueous solutions at (pHex= 9) with (5ml) of $(1 \times 10-4 \text{ M})$ ligand solution dissolved in chloroform at different shaking time after calculate distribution ratio (D) in each shaking time and plot log D against time of shaking in minutes the results giving the Figure (3) which is demonstrate the optimum shaking time was (10 minutes), and in this shaking time reached to the equilibrium of complexation reaction between ligand and Cd^{+2} ion.

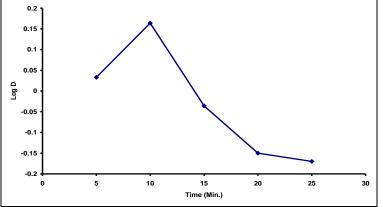


Figure (3): Effect of shaking time on extraction method **3.4 Stoichiometry**

3.4.1 Slope analysis method

Extracted 50µg Cd⁺² (8.89×10-5 M) in 5 ml aqueous solutions at (pHex=9) by (5ml) of ligand (BTABP) dissolved in chloroform at different concentrations $(1 \times 10-2 \text{ M} - 1 \times 10-6 \text{ M})$, after shaking each mixing for (10 minutes) and calculate distribution ratio (D) for each concentration of ligand, plot log D values against log [BTABP] to get Figure (4) from the slope of straight line shows that the structure of ion pairs complex extracted to organic phase was (1:1) (ligand:metal) $[Cd^{+2}(BTABP)(Cl^{-})].$

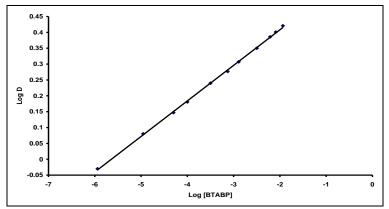


Figure (4): Slope analysis method for extraction Cd+2 ions 3.4.2. Mole Ratio Method

Extracted 50µg Cd⁺² (8.89×10-5 M) in (5ml) aqueous solutions at (pHex= 9) by (5ml) of ligand (BTABP) dissolved in chloroform at different concentrations $(1 \times 10-2M - 1 \times 10-6M)$, after shaking the two phases for (10 minutes), separate aqueous phase from organic phase and determine absorbance of organic phase at $(\lambda max = 520 nm)$ which is the wave length of maximum absorbance for complex.

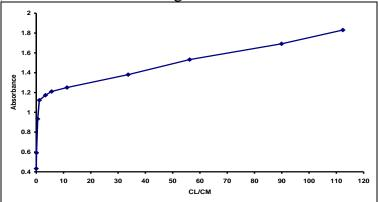


Figure (5): Mole ratio method for extraction Cd⁺² ions

This Figure shows the structure of ion pair complex extracted was (1:1) (ligand:metal) [Cd⁺²(BTABP)(Cl⁻)].

3.4.3. Continuous Variation Method

Prepared aqueous solutions for Cd^{+2} ion in (1×10-4M) and ligand solution dissolved in chloroform (1×10-4M) also after that mixing different volume from these two solutions to maximum volume (5ml) at (pHex=9) and shaking time (10)minutes), after complete shaking and separate two layers and determine absorbance to organic phase at $\lambda max = 520$ nm for different mixing and plot Absorbance against Vm/VT to get Figure (6), this Figure demonstrate the more probable structure of ion pair complex extracted was (1:1) ligand:metal $[Cd^{+2}(BTABP)(Cl^{-})].$

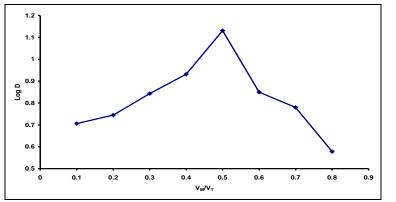


Figure (6): Continuous variation method for extraction Cd⁺² ions 3.5. Organic Solvent Effect

Extracted (50 μ g Cd⁺²) (8.89×10-5 M) in (5ml) aqueous solutions at (pHex= 9) with (5 ml) of (1×10-4M) ligand (BTABP) dissolved in different organic solvents differ in dielectric constant (ϵ), after shaking these two layers for (10 min.) and separate these two layers and calculate distribution ratio (D) get the result in Table (1) which shows that there is not any linear relation between distribution ratio values and dielectric constant (ϵ) for organic solvents, but there is an effect for organic solvent structure, and giving higher distribution ratio (D) with Toluene organic solvent, this result suggest participate organic solvent in structure of ion pair complex extracted.

Table (1): Organic solvent effect on extraction of Cd⁺² ion

Organic solvent	(3)	(D)
Dichloromethane	9.080	9.00
Chloroform	5.708	4.43
Bromobenzene	5.400	6.80
Benzene	2.804	11.50
Toluene	2.438	12.90
Carbon tetra chloride	2.380	10.90

3.6. Effect of Temperature on Extraction of Cd⁺² Ions

Extracted (50 μ g Cd⁺² ion) (8.89×10-5 M) in (5ml) aqueous phase at (pHex= 9) by (5ml) of (1×10-4M) ligand (BTABP) dissolved in chloroform, after shaking these two layers at different temperature (5°C- 60°C) for (10 minutes), separate these two layers and calculate distribution ratio (D) at each temperature, afterward calculate extraction constant Kex at each temperature with relation below:

$$K_{ex} = \frac{D}{[Cd^{2+}]_{aq.} [BTABP]_{org.}}$$

Plot log Kex against 1/T °K get Figure (7) from the slope of straight line in Figure (7) calculate enthalpy of extraction Δ Hex, for higher Kex value calculate free energy of extraction ΔGex by relation below

Slope = $\frac{-\Delta H_{ex}}{2.303R}$ \Box Gex=-RTln (Kex)

As well as calculate Δ Sex from relation Δ Gex= Δ Hex-T Δ Sex

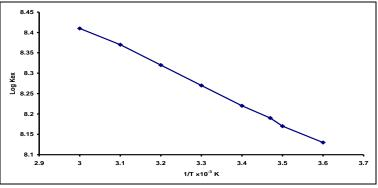


Figure (7): Relation between Log Kex and 1/T $^\circ \! K$

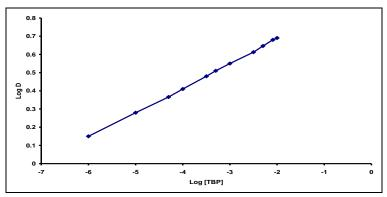
 Δ Hex = 0.0087 KJ mole-1 Δ Gex = -52.4 KJ mole-1

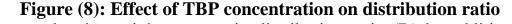
 Δ Sex = 157.4 JK-1mole-1

The results shows the relation between ligand BTABP and Cd^{+2} ions was endothermic reaction and low value of enthalpy emphasize the structure of ion pair association complex extracted was (1:1) as in stoichiometry $[Cd^{+2}(BTABP)(CI^{-})]$ and high value of entropy shows the reaction was entropic in region.

3.7. Synergism Effect

5 ml aqueous solutions contain $50\mu g \text{ Cd}^{+2}$ ions (8.89×10-5M) at (pHex= 9) extracted Cd⁺² ions by (5ml) of ligand dissolved in chloroform at (1×10-4M) and contain different concentration of Tributyl phosphate (TBP) dissolved in chloroform (1×10-6M – 1×10-2M), after shaking for (10 minutes) and separate organic phase from aqueous phase then calculate the distribution ratio in each concentration of TBP and plot log D values against log [TBP] to get Figure (8).





The results shows inhausement in distribution ratio (D) by addition (TBP) and distribution ratio increase with TBP concentration increase, from the slope of

straight line reflect there is one molecule of TBP participate in formation of one molecule of complex [Cd⁺²(BTABP)(Cl⁻⁾(TBP)].

References

1.G.G.Mohamed, Nadia F.A.Al-Gamel, F.Teixidor "Complexes of 2-(2-benzimidazolylazo)-4-acetamidophenol with Cations". Polyhadron 2689-2696, 20, (2001).

2.Beniamin Lenarcik, Teresa ranckyte and Agnicszka Kierzkowska "The Comparison of Zn (II) and Ni (II) Complexes with 1-octylimidazole and 1-octyl-methylimidazole" XVIII-th ARS separator-zlotypotok, Poland (2003).

3.Lucienes de Carvalho, Antonio Celsos Costa, Sergio L.C. Ferreira, Leonardo S.G. Teixeira "Spectrophotometric Determination of Chromium in Steel with 4-(2-thiazolylazo)-resorcinol (TAR) using Microwave Radiation"J. Braz. Chem. Soc. Vol. 15 No.1 San Paulo Jan/Feb. (2004).

4. Ibrahim Erden, Nebahat Demirhan, Uvi Acata "Synthesis and Characterization a New Imidazole Ligand and its Complexes with Cobalt (II), Nickel (II) and Copper (II)" Synthesis and reactivity in inorganic, metal organic and Nano metal chemistry, 559-562, 36, 7 August (2006).

5.San. HB. PAL and Chlttaran Sinha "Studies on the Reactivity of Cis-RuCl2 Fragment in Ru(pph3)2 (TaiMe)Cl2 with N,N-chelators, Spectral and Electrochemical Characterization of the Products" Proc.Indian Acad.Sci.(Chem.Sci.) 173-182, 113, 3, June (2001).

6.Ibtihaj Rahem Ali "Studies in Solvent Extraction of Cu and Ag as Cations by use Ligand 2-[(4-Carboxymethylphenyl)azo]-4,5-diphenyl imidazole" Thesis of College of education for girls-Kufa University.

7. Alaa Khdhair Hassan "Solvent Extraction of Cu and Ag as Cations by use the Ligand 2-(α -Naphthylazo)-4,5-diphenylimidazole" Thesis of College of education for girls-Kufa University.

8.B.K. Reddy, J.R. Kumar, K.J. Reddy, L.S. Sarma and A.V. Reddy "A rapid and Sensitive Extraction Spectrophotometric Determination of Copper (II) in Pharmaceutical and Environmental Samples using Benzildithiosemi Carbazone" Analytical Sciences 423-428, 19, (2003).

9.Ruijhen Yuan, Wenjuan Ruan, Shujun Wany, Yinghui Zhany, Xiaoli Li Zhu "Synthesis of Chiral salen Zn (II) and its Coordination with Imidazole Derivaties and Amino Acid Ester Derivatives"Journal of Coordination Chemistry 585-595, 59, 6, April (2006).

10.Zainab Abdul Muttalib "Studies in Solvent Extraction of group IIb Metal Ion by New Organic Reagent 2[(4-Chloro-2-methoxyphenyl)azo]-4,5diphenylimidazole" Thesis of College of education for girls-Kufa University.

11.Won Lee, Si-Eun-Lee, Mikyouny Kim, Chang Heon Lee and Yong-Sang Kim "A Chelating Resin containing 2-(2-Thazolylazo)-5-dimethylaminophenol as functional group,Synthesis and Sorption behaviour for some trace metal ions" IBul. Korcan Chem. Soc. 1067, 23, 8, (2002). **12.** Maria Atonassova "Solvent Extraction and Separation of Lanthanoids with Mixtures of Chelating Extraction and 4-(2-pyridylazo) resorcinol" Proc. Estonia Acad. Sci. Chem. 202, 55, 4, (2006).

13.Sahar Akeil Hussuin "Preparation and Characterization of Complexes for Ions (Co, Ni, Cu, Zn, Cd, Hg) with new Ligand 2-(Benzothiozolylazo)-4-benzylphenol" Thesis of College of education for girls-Kufa University.

14.Z. Marczenko "Separation and Spectrophotometric Determination of Elements" copying by Allis Horoodo limited.