

Potential of Renewable Energy Sources for Distributed Generations: An Overview

S. O. Anaza^{1*}, Y. S. Haruna², A. L. Amoo², A. A. Sadiq² and Y. A. Yisah¹

¹Research and Development department, Power Equipment and Electrical Machinery Development Institute, (PEEMADI) Okene, Kogi State, Nigeria

> ²Department of Electrical/ Electronic Engineering Abubakar Tafawa Balewa University, Bauchi State Nigeria

E-mails: sanaza@peemadi.gov.ng; ysharuna@atbu.edu.ng; alabdullahi@atbu.edu.ng engrsadiqgam@gmail.com; adajah@peemadi.gov.ng

*Corresponding author details: S. O. Anaza; sanaza@peemadi.gov.ng

ABSTRACT

The universal energy predicament and the exhaustion of fossil fuel reserves necessitate the requirement for green and dependable source of energy. Renewable energies are produced from the natural processes that are replenished such as sunlight, wind, rain, tides, and geothermal heat. Furthermore, transmission of electricity which is tantamount to high cost and energy losses resulted to the integration technology of distributed generator (DG) during the past decade to supplements centralized generation. DGs are sustainable solution to provide electricity to customers at reliable and affordable price. This paper is an overview of renewable energy sources as used in distributed generation by presenting an updated data of the status of renewable energy resources. It also discusses impact of DG in distribution system, benefits of DG and its classification. Renewable DG technologies and factor hindering establishment of Distributed Generation were also highlighted.

Keywords: renewable energy; distributed generator; fossil fuel; source of energy; power

(1) INTRODUCTION

The requisite for energy can never be over-stressed in the present-day world; it is indeed necessary to the selfactualization of basic private and community desires in our contemporary society [1]. Energy consumption is speedily growing in developing nations, which affects overall climate change and universal and local energy management. Amid the several categories of energy transporters, electricity has a distinct role in assisting to accomplish social and financial growth [2]. According to United Nation, 789 million people across the world have no access to electricity [3]. Provision of electricity to consumers is mostly based on having centralized generation which involves the use of conventional generators. Thus, the generated electricity is transmitted via a transmission line to substations where the voltage is step down before the electricity is distributed for energy consumption [4].

The customary power generation sources are centrally operated which are not ecofriendly in addition to cost issues in the current liberalized electricity market [5]. It is asserted that Over 13% of the total power generation is dissipated in the distribution system as I2R copper loss [6]. The demand for flexible and independent power network has been increasing [7]. There have been changes in electrical power systems from the present's centralized bulk systems, with generation plants coupled to the transmission network to more decentralized systems, with smaller generating units attached to distribution networks near the point of consumption. These types of generating units are denoted to as distributed generation (DG) [8]. Even though the traditional sources of fossil fuel burning was able to produce excess amount of energy, its limited nature is a worry for the future. Engaging ecologically friendly sources identified as renewable energy for creation of energy has grew extensive reception across the world [9].

(2) RENEWABLE ENERGY

The climate change and exhaustion of non-renewable energy sources has created a growing concern. Increased communal consciousness has called for reduction in one of the main sources of climate change which is carbon emissions [10] – [12]. This necessitates gradual yet steady substitution of conventional coal-based power plants with eco-friendly renewable energy sources [13]. Contrary to fossil fuel, the renewable-energy-based technologies that can offer safe and clean electricity are currently inexpensive and more available than ever to the population [14].

The renewable energy (green energy) technologies are rising rapidly in recent years, which will soon reach aspiring targets because they have the capability to minimize energy crisis in addition to been environmentally friendly [15]. The portion of renewable energy in electricity generation at the end of 2021 is around 28.3% with 15% coming from hydropower, 10% from solar and wind are 3.3% from other new renewable sources [16]. As shown in Figure 1, there was a reduction in percentage of fossil fuel consumption.

International Journal of Scientific Advances

It is estimated that by 2030 the investment required for worldwide energy access will cost more than \$48 billion each year [17]. It has become vital for the power and energy engineers to look out for the renewable energy sources such as sun, wind, geothermal, ocean and biomass as maintainable, economical and eco-friendly alternatives for conventional energy sources [17].

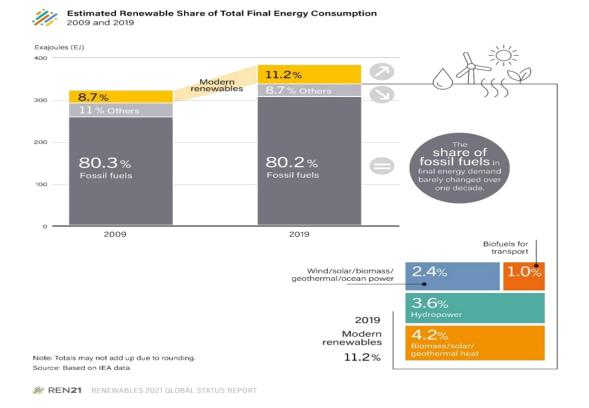
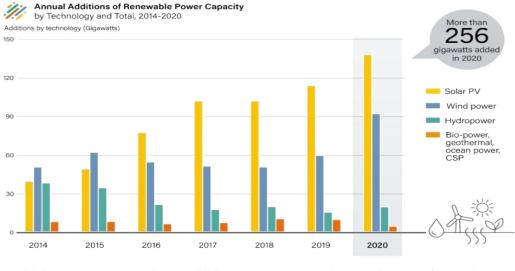


FIGURE 1: Estimated Renewable Energy of Total Final Energy Consumption 2009 and 2019 [16].

Solar and wind energy are amongst the several technologies for green energy generation in the literature that are frequently used because they are viable options both technically and environmentally [18]. The quantity of solar energy getting to the Earth's surface is about 100,000TW [19]. The total global primary energy consumption in 2022 is 12,476.6 million tons of oil equivalents [20]. Solar energy is predicted to play a very vital role in the future global energy requirements and particularly in developing countries [21].

Amongst all renewable energy technologies, solar photovoltaic (PV) grew fastest with a yearly increment of 58% during the period of late 2006 to 2011 [22]. As shown in Figure 2, PV also increases from 29% in 2014 to 58% in 2020.



Note: Solar PV capacity data are provided in direct current (DC). Data are not comparable against technology contributions to electricity generation.

₩ REN21 RENEWABLES 2021 GLOBAL STATUS REPORT

FIGURE 2: Annual Addition of Renewable Power Capacity by Technology and Total, 2014 – 2020 [23].

International Journal of Scientific Advances

Wind is a usual manifestation linked to the movement of air masses triggered primarily by the differential solar heating of the earth's surface [24]. Electrical energy can be produced from wind energy when wind blow over a wind turbine. The kinetic energy of the wind at rated wind speed is converted into mechanical power by turning the turbine blade, thus producing electricity through the shaft connected to the alternator [25], [26]. Wind power utilization in the world is currently at the scale-up development [27]. Globally there was an increase of 38.475GW to wind power generated in 2009, 39.062GW (from159.1GW to 198GW) in 2010 and up to 60.4 GW (from591.1GW to 651GW) in 2019 as shown in Table 1.

TABLE 1: Wind Power Global Capacity and Annual Additions, 2009-2019 [28].

Year	Annual Additions (GW)	Year-end Total (GW)
2009	38.475	159.1
2010	39.062	198
2011	40.635	238.1
2012	45.03	282.9
2013	36.023	318.7
2014	51.7	369.9
2015	63.8	432.7
2016	54.9	488
2017	53.5	540
2018	50.7	591
2019	60.4	651

(2.1) Renewable Energy Potential in Nigeria

In 2019, 46% of Sub-Saharan Africa representing 570 million remains the region with the lowest electricity access rate [29]. Nigeria which is the Africa's largest economy has about 10% of the un-electrified population of Sub-Saharan Africa [30]. In 2019, her electricity demand is estimated to be 144.5 TWh/yr [31].

A country with a population of over one hundred and seventy million barely generates meager 6000MW of electricity which by international standard the produced power is not enough to sustain healthy living let alone to support infrastructure and industrial development [32]. In 2017, about 40% of the population had no access to reliable, affordable and sustainable electricity [30]. Industrial and economic development has been hindered Inadequate power supply resulting in the bv underperformance of agro-allied industries, wastage of perishable farm produce, reduced efficiency in manufacturing and service industries [33]. Surprisingly there are huge nonrenewable energy sources such as natural gas, crude oil, coal and lignite available: natural gas reserves and crude oil are estimated to be 5.000 billion and 36.2 billion barrels m³ respectively [34] [35]. The deficit from conventional energy is attributed to poor supply of infrastructure [36]. Renewable energy sources such as: solar, wind, geothermal, hydro and biomass are readily available in the country [37].

Nigeria with her location on the equator is within a high sunshine belt where solar radiation is fairly well distributed [21]. The amount of electricity generated by a solar PV is a function the solar insolation and ambient conditions such as: spectral distribution of incident radiation, temperature, dust and cloud cover, angle of incidence of solar radiation, wind speed, and operational efficiencies of system components [38]. Since this is a comparative analysis, the ambient conditions will be ignored. As shown in the Table 2, to determine the solar potential, a town is selected from each of the six geopolitical zone of the country viz: Gombe from North East (NE), Katsina from North West (NW), Abuja from North Central (NC), Osogbo from South West (SW), Owerri from South East (SE) and Port Harcourt from South South (SS). The value of average of thirty-eight years (1984 to 2021) daily global solar radiation was obtained from website National Aeronautics and Space Administration (NASA), an independent agency of the US federal government responsible for the civil space program, aeronautics research, and space research [39] as shown (Table 2). The accuracy of data provided by NASA is sufficiently high accuracies for all locations on the globe [40] [41].

Zone	Lon.	Lat.	Monthly Solar Insolation (kW/m²/day)												
			J	F	М	А	М	J	J	А	S	0	N	D	AN
Gombe (NE)	11.17	10.28	5.6	6.0	6.4	6.3	6.1	5.8	5.3	5.0	5.5	5.9	5.8	5.5	5.8
Katsina (NW)	7.62	12.98	5.5	5.8	6.4	6.7	6.4	6.0	5.8	5.4	5.9	5.8	5.5	5.3	5.9
Abuja (NC)	7.40	9.08	5.4	5.7	6.1	6.0	5.6	5.1	4.6	4.2	4.8	5.4	5.8	5.3	5.3
Osogbo (SW)	4.54	7.78	5.0	5.2	5.3	5.2	5.1	4.5	3.9	3.7	4.1	4.6	5.1	4.9	4.7
Owerri (SE)	7.04	5.51	5.1	5.2	5.0	5.0	4.8	4.3	3.9	3.9	4.1	4.4	4.8	4.9	4.6
Port Harcourt (SS)	6.98	4.85	4.9	4.9	4.6	4.6	4.3	3.6	3.4	3.7	3.6	4.0	4.4	4.8	4.2

TABLE 2: Solar Insolation of selected town in Nigeria.

The annual average solar insolation for NE, NW, NC, SW, SE and SS were 5.8 kW/m2/day, 5.9 kW/m2/day, 5.3 kW/m2/day, 4.7 kW/m2/day, 4.6 kW/m2/day and 4.2 kW/m2/day respectively. The minimum solar insolation was in August for NE, NW, NC, SW, SE and July for SS with solar insolation of 5.0 kW/m2/day, 5.4kW/m2/day, 4.2kW/m2/day, 3.7kW/m2/day, 3.9kW/m2/day and 3.4kW/m2/day respectively. Similarly, the maximum solar insolation was for NE, NW, NC, SW, SE and SS were 6.4kW/m2/day, 6.7kW/m2/day, 6.1 kW/m2/day, 5.3kW/m2/day, 5.2kW/m2/day and 4.9kW/m2/day respectively

As shown in Figure 3, for most month the solar insolation is highest in NW then NE, NC, SW, SE and SS in that order.

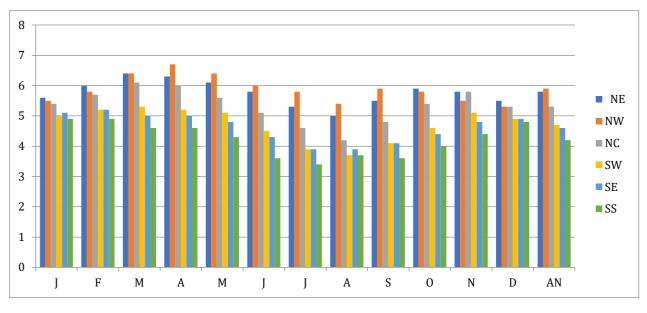


FIGURE 1: Solar Insolation of selected town in Nigeria.

From the figure, yearly average daily solar insolation in Nigeria is between 5.9 kW/m²/day in the North and 4.2 kW/m²/day in the South equivalent to annual solar insolation of 2.155 MW/m² and 1.534MW/m²respectively.

There were several researchers who assessed wind potential in several part of Nigeria: [42] assessed selected sites from three major geopolitical zones. [43] studied three selected sites within Lagos metropolis. [44] investigated three locations in south-south Nigeria while [32] covers six selected locations in the same zone, [45] investigated Kastina state, [9] assessed local meteorological site in Sokoto State, [46] assessed Edo state, [47] evaluated the vast Nigerian onshore and offshore and [48] investigate Aliero, Kebbi state. [49] analyzed the sustainable and economic benefits for deploying and integrating wind energy into Nigeria energy mix. Their research reveals that and offshore and onshore wind speed lies between 1.9 m/s to 8 m/s depending on the location.

From the wind map (Figure 4) it is clear that there is location such as Kastina, zamfara etc with very good wind potential having speed above 6m/s which is suitable for electricity generation. The wind potential in state like Kogi, Ekiti, Edo etc are only appropriate for water pumping.



FIGURE 2: Wind Map of Nigeria [50].

Several Indigenous researchers revealed that Hydro Potential in Nigerian is high with they estimated to accounts for over 32% of the total installed commercial electric power capacity, in fact the overall large-scale potential exceeds 11,000 MW [51]. Additionally, there are about 37.0 MW aggregate capacities of small hydropower stations installed by government and non-governmental company [52]. There are also about thirty geothermal potential spots in the country. From available waste and other sources, the country produces about 2.10 x 109 GJ of biomass energy yearly [53] [54].

(3) DISTRIBUTED GENERATION

DGs are also called; dispersed generation, on-site generation, decentralized generation, embedded generation (EG), situ generation, decentralized energy or distributed energy, generates electricity from many small energy sources [55]. In literatures there are several definitions attributed to DG [56]. DG is defined as an electric power source connected directly to the distribution network or on the customer site of the meter [55], [57], [58]. The International Energy Agency defines distributed generation (DG) as an electricity source that is connected directly to the distribution network to supply a local consumer and support the distribution network [59]. [60] defined DG as small scale generators connecting at the distribution level. [61], define DG as small-scale power generations technologies of low voltage type that provide electrical power at a site closer to consumption centers than central station generation.

DG has numerous advantages of which includes: Low cost (no transmission line), Easy to maintain and operate, Lessens the complexity, Eco-friendly (especially renewable), Reduced lines and power losses, better power quality and reliability, mitigate the impact of massive grid failure, 'congestions' mitigation at distribution and transmission level, effective reactive power control, shorter power outages and mutual backup with the large power grid [62]-[67]. With the worldwide exhaustion of fossil fuels and deregulation of power industry, the integration technology of distributed generator (DG) has attracted rapidly increased attention during the past decade [68]. The past era has seen a global movement toward the utilization of distributed and renewable resources [69]. The reason is obvious: it provides clean, dependable and profitable power supply [70]. It usually provides a valuable substitute to traditional sources of electric power for commercial, industrial and residential applications.

110

It is a veritable alternative that utility planners should explore in their quest for the finest solution to electric supply problems [71].

The DGs are of relatively small sizes ranging from a few kW to around 100MW [72]-[74]. They entail of electric power generator sources link to an electric distribution network which are used for generating electricity on-site. They are designed at the customer load site which can be utilized to achieve the energy obligation of a specific geographical distribution area in the following ways [75]:

- i. Peak shaving: where they are used to generate a portion of customer's electricity onsite to reduce the amount of electricity purchased during peak price periods.
- ii. Standby generation, where they serve as a backup to power supply and as wholly a green power source using renewable technology for improved reliability.

The difference between distributed generation and power plants operating in the modern transmission system is at least partly semantic. Although both types of generators operate in an interconnected system, power plants on transmission systems are generally located far from the loads they serve and are operated by utilities, whereas distributed generators are typically located on-site close to the loads they serve and could be operated independently by a customer or independent power producer instead of a utility company [76].

(3.1) DG Technologies and Types

Base on the link to the grid, it can be categorized as either Grid connected or autonomous DG [77]. These are further sub-divided into two groups considering the availability: firm and intermittent power. It is termed as firm power generation when the power control of the DG is a function of energy demand. In this scenario it is often designated as supporters; during the periods of high consumption. The intermittent (irregular) power generation is not dependable for accomplishing all load requirements due to its erratic nature [62]. Based on capacity, DG can be classified as depicted in Table 2.

TABLE 2: Classification of DG Based on Capacity [56].

Classes	Capacity
Micro-DG	1 W < 5 kW
Small DG	5 kW < 5000 KW
Medium DG	5 MW <50 MW
Large DG	50 MW<300 MW

(3.2) Optimal DG Allocation Methods

Proper location of DGs in power systems is important for obtaining their maximum potential benefits [78]. The optimal siting and sizing of DG in the distribution system decreases the losses, improves the voltage profile and improve the economics of the system [75][79]. For optimal allocation of DG in distribution networks, different objectives such as power loss minimization, improvement of voltage profile, network investment cost minimization, reduction of environmental impact, etc. were proposed by researchers using single or multi objective problem formulation [80]. Normally, the positioning of distributed generation resources would be close the load centers to attain the optimal benefits [81]. However, if there are several options for the positioning of micro-grid with different costs, it may be economical to resolve the DG best location and sizes with prominence on deployment cost over the sizes of closer loads [69]. The optimal siting and sizing of DGs in distribution systems have been scrutinized in several literatures from different view point. The techniques can be summarized into four: Analytical approach, Classical approach, Metaheuristic Optimization approach, Hybrid approach and others approaches [82], [83].

Analytical methods though not appropriate for a system with bulky and composite networks are performing well for simple and small systems [84]. Several analytical algorithms have been deployed to solve optimization problem of which includes: 2/3 rule or Golden rule, Exhaustive Search with sensitivity factor, Linear differential, Loss Sensitivity Factor (LSF), power stability index (PSI), voltage sensitive index (VSI) etc.

Various classical optimization methods are doing better than analytical approaches for determining a near-optimal solution with improved precision [85]. Classical optimization methods include: Gradient Search (GS), Non-Linear and Mixed Integer Non-Linear Programming (NLP and MINLP), Dynamic Programming (DP), Exhaustive Search (ES), ordinal optimization Continuation Power Flow (CPF) etc.

A metaheuristic algorithm is a reiteration-based technique that inspects and manipulates the candidate solutions by combining several concepts so as to control a subservient heuristic [86]. These algorithms are capable of considering several types of single or multiple objectives [59] However, their performance in terms of optimality and efficiency firmly depends on the adjustment of optimization parameters. Particularly, these algorithms may not be able to obtain global optimality in the case of large-scale DG placement due to premature convergence [87]. An example of metaheuristic algorithms includes: Genetic algorithms, Particle swarm optimization, Tabu search, Simulated annealing, Ant colony optimization, harmony search, artificial bee colony, cuckoo search algorithm, ant lion optimization algorithm, shuffled bat algorithm, shuffled frog leaping algorithm, firefly algorithm, hybrid TS-PSO algorithm, hybrid ACO-artificial bee colony algorithm, hybrid particle artificial bee colonyharmony search algorithm, hybrid big bang-big crunch (BB-BC) algorithm etc. for example, [88] solved optimization problem using a new ant lion optimizer (ALO) considering different objectives. [65], applied three step procedures, based on Genetic Algorithms and Decision Theory to establish the best distributed generation siting and sizing on an MV distribution network.

According to [85], several other optimization methods have been efficiently used to solve optimization problem in several literatures such as: a backtracking search optimization algorithm, Pareto Frontier Differential Evolution (PFDE), Symbiotic Organisms Search (SOS) algorithm, Quasi -Oppositional Swine Influenza Modelbased Optimization with Quarantine (QOSIMBO-Q), Teaching Quasi-Oppositional Learning based Optimization, Supervised Big Bang - Big Crunch (BB-BC), Modified Honey Bee Mating Optimization (MHBMO), Modified Bacterial Foraging Optimization (MBFO), Modified Teaching Learning Based Optimization (MTLBO) and improved harmony search algorithm. The choice of optimization technique depends on the objective function as summarized in Table 4.

viactiva(s)	Technique(s)	Marit(s)	De		
TABLE 3: Optimizing techniques, merits and demerits [81] [89].					

S.No.	Objective(s)	Technique(s)	Merit(s)	Demerit(s)
1.	Reduction of the system losses as single objective	Artificial bee colony (ABC) based optimization algorithm	For global optimization an multi modal and multi variable results are excellent	Low efficiency, very much dependent on the control parameters associated to the algorithm
2.	Losses minimization and voltage profile improvement	Backtracking Search Optimization Algorithm (BSOA) for DG placement	Excellent property for global optimization solution	Followed non-uniform crossover strategy, a random mutation strategy that is only one direction for each individual target
3	Improvement of voltage profile as single objective	Harmony search algorithm	Able to handle continuous and discontinuous function, free from disparity, able to conquered of GA and good global search.	Local convergence speed is lethargic
4.	Reduction of cost and system losses	Meta heuristic approach Shuffled frog leaping (SFLA) algorithm	Highly efficient and good computing performance and global search capability	Suffer from uneven initial population, lethargic searching speed and catching local maxima easily
5.	Reduction of system losses, cost, improvement of voltage profile and system loadability	Improved Particle Swarm Optimization (IPSO) and MCS based algorithm	High degree of accuracy and net saving was more as compare to other techniques and capable to handle all types of loads as DG penetration level increases	Difficulty faced to select the inertia weight
6.	Minimization of the (losses, cost), load growth and improvement of voltage profile, system reliability	Multi-objective Tabu Search (MTS) based approached proposed	Capability to have an adaptive memory that produce most flexible behavior	The method is efficient for local optimization only and time consuming
7	Minimization of costs, emission and system losses and improvement of voltage profile	Improved honey bee mating optimization (HBMO) algorithm	Provides better and accurate result in shorter time and have excellent computational capacity	Become slower and inefficient when number of iteration increases

(3.3) Impact of DG in Distribution System

DGs are a dependable way out to provide profitable and reliable energy to consumers [4]. It can offer numerous gains to the system [90]. As a complement to centralized generation, the employment of DGs has many positive effects on power systems, especially on distribution systems with long power-supply distance and weak network structure, such as shifting the peak loads, reducing the network losses, improving the voltage profiles, enhancing the system reliability and so on [91] – [93].

(4) RENEWABLE DG TECHNOLOGY

DG technologies include photovoltaic, wind turbines, internal combustion engines, combustion turbines, microturbines and fuel cells, among others [58], [94]. The DG technologies can be classified into renewable and nonrenewable. DG is not synonym for Renewable sources [95], though most DG uses renewable energy due to its benefits. There is a significant desirability for Renewable DG units due to their capability to increase the distribution system efficiency [96]. Table 2 depicts the renewable energy sources use in DG, its electric power generation range, merit and demerits.

TABLE 4: Major DG	Technologies and thei	r Merits and Demerit	s [5], [55]	, [74].
-------------------	-----------------------	----------------------	-------------	---------

S/N	DG Technology(ies)	Electric Power Generation Range(s)	Merit (s)	Demerit (s)
1.	Solar Technology. Solar Photo-Voltaic (SPV). Solar Thermal	200W-3000kW 1MW-80 MW	Easiest and cleanest Maintenance cost is very less. Fuel free	Require large solar collector Solar thermal systems are health hazard Need battery bank for storage
	Power Plant. Solar Thermal (Lutz System)	10-10 MW	Over all environmentally friendly	SPV module pose disposal problem Initial cost is very high
2.	Small Hydro	5kW-100MW	Free and renewable energy source, Less installation cost Eco-friendly.	Generation depends on water. Affected in flood time. Load demand cannot be meet out, Initial cost is more, and Cost is more.
	Micro Hydro	1kW-1MW	Small size, light weight Emission free, Less noise	Low working temperature, less efficiency, and Initial cost is more.
3.	Ocean Energy	100kW-1000kW	Carbon free. It is a renewable based energy source.	Difficult to harness, very less efficiency, and Initial cost is high
4.	Wind Turbine	200W-3MW	Generation cost is very less, No adverse effect on global environment. Fuel free, and Saving of land use.	Wind generators are hazards. Noise pollution, Wind speed affects the output, and Variable power production highly dependent on wind speed.
5.	Biomass Energy	100kW-20 MW	Renewable energy source. Reduce Green House Gas (GHG) emission. Lessen dependency on upon conventional fuel. Stops desertification.	Combustion of biomass produces air pollution. Source limitation. Maintenances are expensive. Soil erosion.

(5) FACTOR HINDERING ESTABLISHMENT OF DISTRIBUTED GENERATION

Regardless of the numerous advantages offered by renewable distributed generation technologies, there could be numerous economic and technical challenges if the DG is inappropriately integrated with the existing distribution networks [59]. Aside the technical challenges, its integration in distribution networks may also create safety problems [97], [98]. Undesired effects such as increased fault current, readjustment of the control and protection systems, fluctuations in the voltage profile, inversion in the flow direction etc. may arise if the integration of DG is not properly planned [99]. Unlike conventional generation, DG is not dis-patchable and does not deliver any supplementary service to the system; for that reason, a huge amount of DG pressures the power system operation, drawing it near to the stability margin [100]. DG technology is presently encountering the following difficulties [66]:

- i. High access cost and is hard to control; and
- ii. Intermittent and fluctuating nature of DG (such as photovoltaic generation and wind power) may endanger large power grid.

(6) SUMMARY

In this paper the latest data of the status of renewable energy technology in comparison with fossil fuel was presented as well as its merits. Impact of DG in distribution system, its classification, renewable DG technologies and factor hindering establishment of Distributed Generation were also discussed. The DG installation reduces the installation of new lines and uses the peak load period. Distributed generators (DGs) are reliable solution to provide power which accommodate the load increase and relieve network overload in addition to offer technical and economic benefit.

REFERENCES

- [1] Akorede, M. F., Ibrahim, O., Amuda S. A., Otuoze, A. O., Olufeagba, B. J. (2017): "Current Status and Outlook of Renewable Energy Development in Nigeria", Nigerian Journal of Technology (NIJOTECH), Vol. 36, No. 1, January 2017, pp. 196 – 212
- [2] Ahmad, R., Gohar, V., and Mehdi, N. (2013): "Generation Expansion Planning Considering Renewable Energies", American Journal of Engineering Research (AJER), Volume-02, Issue-11, pp-276-286 www.ajer.org
- [3] Boche A., Foucher C. and Villa, L.F.L. (2022): "Understanding Microgrid Sustainability: A Systemic and Comprehensive Review". *Energies* 2022, 15, 2906. https://doi.org/10.3390/en15082906.
- [4] Rana. H. A. Z., Geev M., Haile-Selassie R., Jamshid A., Taher N. and Prashant P (2015): "Operation and Planning of Distribution Networks with Integration of Renewable Distributed Generators Considering Uncertainties: A Review"
- [5] Prem Prakash and, Khatod D. K. (2016): "Optimal sizing and siting techniques for distributed generation in distribution systems: A review, Renewable and Sustainable" Energy Reviews 57 (2016) 111–130, www.elsevier.com/locate/rser.

- [6] Devabalaji, K. R. and Ravi, K. (2016): "Optimal size and siting of multiple DG and DSTATCOM in radial distribution system using Bacterial Foraging Optimization Algorithm" Ain Shams Engineering Journal, 7, 959–971 www.elsevier.com/locate/asej www.sciencedirect.com.
- [7] Niloofar, G., Mokhtari, H. and Bhattacharya, S. (2018):
 "Optimal Distributed Generation Allocation and Sizing for Minimizing losses and Cost Function", Conference Paper · September 2018 DOI: 10.1109/IAS.2018.8544588, https://www.researchgate.net/publication/327199 363.
- [8] Atwa, Y. M, El-Saadany, E. F., Salama, M. M. A. and Seethapathy, R. (2010): "Optimal Renewable Resources Mix for Distribution System Energy Loss Minimization", IEEE Transactions on Power Systems, 25(1).
- [9] Ajayi, O. O., Fagbenle, R. O. and Katende, J. (2011): "Wind Profile characteristics and Econometrics Analysis of Wind Power Generation of a Site in Sokoto State, Nigeria", Energy Science and Technology, 1(2), 54-66.
- [10] Iwuji, P. C. and Okoro, R. C. (2020). "A review on hybridization of renewable energy resources in Nigeria", Global Journal of Engineering and Technology Advances, 3(2), 51-57.
- Topa, G., Á. O., Álvarez, J. D., Torres, M. J. L. and Pérez, M. P. (2021): "Towards Optimal Management in Microgrids: An Overview", Energies 2021, 14, 5202. https://doi.org/10.3390/en14165202.
- [12] Ali, S., Zheng, Z., Aillerie, M., Sawicki, J. P., Péra, M. C. and Hissel, D. (2021): "A Review of DC Microgrid Energy Management Systems Dedicated to Residential Applications", Energies 2021, 14, 4308. https://doi.org/10.3390/en14144308.
- [13] Osama A. A., Nima S., and Chung C. Y. (2010): "Reliability Assessment of Microgrid with Renewable Generation and Prioritized Loads", 2016 IEEE Green Energy and Systems Conference (IGSEC)
- [14] The Evolution of Distributed Energy Resources, Microgrid Knowl. 2020. Available online: ttps://microgridknowledge.com/whitepaper/evolution-distributed-energy-resources/ (accessed on 31 july 2022).
- [15] Salkuti S. R. (2019): "Optimal Operation of Microgrid considering Renewable Energy Sources, Electric Vehicles and Demand Response", E3S Web of Conferences, 87, 0100 (2019), SeFet 2019, https://doi.org/10.1051/e3sconf/20198701007
- [16] Renewables 2022 Global Status Report [Online]. http://www.ren21.net/status-ofrenewables/global-status-report/. (accessed on 2nd September, 2022).
- [17] Prabodh B and Vaishalee D. (2012): "Hybrid renewable energy systems for power generation in stand-alone applications: A review", Renewable and Sustainable Energy Reviews 16 (2012) 2926–2939, www.elsevier.com/locate/rser

- [18] Sunday, O. O., Theophilus, U., Philip O. B., Stephen C. N, Oluwaseun K., Richard O. L., Abraham, K. A., Tunde, A., Joseph, A. O. and Olatunde, A. A. (2019):
 "Assessment of Decentralized Electricity Production from Hybrid Renewable Energy Sources for Sustainable Energy Development in Nigeria", S.O. De Gruyter, Open Eng. 2019; 9:72–89.
- [19] Yeramilli, A. and Tuluri, F. (2012). "Energy resources utilization and technologies", 1st ed. Hyderabad: BS Publications; 2012.
- [20] BP Statistical Review of World Energy. Available online: (http://www.bp.com/ content/dam/bp/pdf/statisticalreview/statistical_review_of_world_energy_2013.pd f); June 2013 [accessed 23.09.22].
- [21] Olayinka S.O., Muyiwa S.A, Olanrewaju. M. O. and Richard, O. F. (2014): "Solar energy applications and development in Nigeria: Drivers and barriers", Renewable and Sustainable Energy Reviews 32 (2014) 294–301.
- [22] Renewables 2012 Global Status Report, [Online]. Available: http://www.ren21.net (accessed on 2nd September, 2022).
- [23] Renewables 2020 Global Status Report, [Online]. https://www.ren21.net/wpcontent/uploads/2019/05/GSR2021_Data_Pack.xls x_(accessed on 2nd September, 2022).
- [24] Sambo A. S. (2005): "Renewable Energy for rural development: The Nigerian perspective" ISESCO Science and Technology Vision Volume 1 (May 2005) Pp.16-18.
- [25] Olatomiwa, L., Mekhilef, S., Huda A. S. N, and Ohunakin, O. S. (2015): "Economic evaluation of hybrid energy systems for rural electrification in six geo-political zones of Nigeria", Renewable Energy 83 (2015) 435e446.
- [26] Agbetuyi A. F., Akinbulire T.O, Abdulkareem A and Awosope, C. O. A. (2012), "Wind Energy Potential in Nigeria", International Electrical Engineering Journal (IEEJ) Vol. 3 (2012) No. 1, pp. 595-601.
- [27] Lawan S. M., Abidin W. A. W. Z., Chai W. Y., Baharun A. and Masri T. (2013): "The Status of Wind Resource Assessment (WRA) Techniques, Wind Energy Potential and Utilisation in Malaysia and other Countries", ARPN Journal of Engineering and Applied Sciences, VOL. 8, NO. 12, December 2013.
- [28] Renewables 2019 Global Status Report, [Online]. https://www.ren21.net/wpcontent/uploads/2019/05/GSR2021_Data_Pack.xls x_accessed on 2nd September, 2022).
- [29] Renewables 2022 Global Status Report Africa Factsheet https://www.ren21.net/GSR2022_fact_sheet_africa (accessed on 2nd September, 2022).
- [30] María Y. R., Hans V., Chibuikem A., Taylor B., Manfred F and Emmanuel Olukayode O. (2020): "Achieving Sustainable Development Goals in Nigeria's power sector: assessment of transition pathways", Climate Policy 2020, VOL. 20, NO. 7, 846-865 https://doi.org/10.1080/14693062.2019.1661818

- [31] Ezennaya O. S., Isaac O. E.,Okolie U. O.Ezeanyim O. I.
 C. (2014). "Analysis Of Nigeria's National Electricity Demand Forecast (2013-2030)," Int. J. Sci. Technol. Res., vol. 3, no. 3, pp. 333–340, 2014.
- [32] Eboibi B., Eboibi O., Okubio E. and Iyasele, C (2017):
 "Evaluation of wind energy qpotential in the southsouth geopolitical zone of Nigeria", J. Appl. Sci. Environ. Manage. *Dec*, 2017, Vol. 21 (7) 1301-1306
- [33] Ayodele B. E., Ayoade F. A., Oghenevogaga O., Kingsley O, Ayokunle. A. A and Afolabi A. E. (2019), "Reliability assessments of an islanded hybrid PV-diesel-battery system for a typical rural community in Nigeri"a Heliyon 5 (2019) e01632
- [34] Monyei C. G., Adewumi A. O., Obolo M. O., and Sajou B., (2018): "Nigeria's energy poverty: Insights and implications for smart policies and framework towards a smart Nigeria electricity network," Renew. Sustain. Energy Rev., vol. 81, no. February, pp. 1582– 1601, 2018.
- [35] Nwagbo G. (2017): "Renewable Energy in Nigeria," stanford University, 2017. [Online]. Available:large.stanford.edu/courses/2017/ph240/ nwagbo2.
- [36] Sunday, O. O., Theophilus, U., Philip, O. B., Stephen C. N, Oluwaseun K., Richard, O. L., Abraham, K. A., Tunde, A., Joseph, A. O. and Olatunde, A. A. (2019).
 "Assessment of Decentralized Electricity Production from Hybrid Renewable Energy Sources for Sustainable Energy Development in Nigeria", S.O. De Gruyter, Open Eng. 2019; 9:72–89.
- [37] Olusola B., Qi H., Patrick A., Paul O.K. A., Serkan A. and Weihao H., (2020): "Analysis of Solar PV and Wind Power Penetration into Nigeria Electricity System", Conference Paper · August 2020, DOI: 10.1109/ICPS48389.2020.9176822
- [38] Njoku H. O. (2014): "Solar Photovoltaic Potential in Nigeria", ASCE Journal of Energy Engineering, http://ascelibrary.org/abs/10.1061/(ASCE)EY.194 3-7897.0000145
- [39] NASA 2022: https://power.larc.nasa.gov/dataaccess-viewer/ retrieved 27th December, 2022
- [40] Suri, M., Huld, T., Dunlop, E., Albuisson, M., and Wald, L. (2006). "Online data and tools for estimation of solar electricity in Africa: the PVGIS approach." Proceedings from 21st European Photovoltaic Solar Energy Conference and Exhibition, Dresden, Germany (October, 4-8).
- [41] Blanc, P., Gschwind, B., Lef_e, M., and Wald, L. (2011).
 "The Helioclim project: surface solar irradiance data for climate applications." Remote Sensing, 3, 343{361.
- [42] Joshua O. O., Olayinka S. O. and Elizabeth T. O. (2015): "Assessments of Wind-Energy Potential in Selected Sites from Three Geopolitical Zones in Nigeria: Implications for Renewable/Sustainable Rural Electrification", Hindawi Publishing Corporation, Scientific World Journal, Volume 2015, Article ID 581679, 13 pages,
- http://dx.doi.org/10.1155/2015/581679

- [43] Ajibola O. O. E., and Balogun O. J., (2019): "Stochastic Analysis of Energy Potentials of Wind in Lagos Metropolis", Proceedings of the World Congress on Engineering and Computer Science 2019 WCECS 2019, October 22-24, 2019, San Francisco, USA
- [44] Amadi H. N. (2018). "Wind Energy Potential Assessment of Coastal States in South-South Nigeria Based on the Weibull Distribution Model", EJECE, European Journal of Electrical and Computer Engineering Vol. 2, No. 7,. DOI: http://dx.doi.org/10.24018/ejece.2018.2.7.48
- [45] Lawa S. and Isa G. (2013), "Electricity Generation Using Wind in Katsina State, Nigeria", International Journal of Engineering Research & Technology (IJERT) Vol. 2 Issue 2, February – 2013
- [46] Ogbeide O. O., Akpala B., Igbinomwanhia N. O. and Azi S. O. (2018): "Statistical Quality Control Analysis of Wind Energy Potential for Power Generation in Benin", Journal of Energy Research and Reviews 1(2): 1-14, 2018; Article no.JENRR.42701
- [47] Jasper A. and Bernard A. (2017):" Evaluation of Wind Energy Potentials in the Nigerian Onshore and Offshore Locations", FUPRE Journal of Scientific and Industrial Research, Vol.1, (2), 2017
- [48] Yahaya, A. A., Bello, I. M., Mudassir, N., Mohammed, I. and Mukhtar, M. I. (2020). "Evaluation of Wind Potential for the Generation of Electricity in Aliero, Kebbi State", Asian Journal of Research and Reviews in Physics 3(1): 1-7, 2020; Article no. AJR2P.53791.
- [49] Dioha M.O., Dioha I. J. And Olugboji O. A. (2016): "An Assessment of Nigeria Wind Energy Potential Based on Technical and Financial Analyses", Journal of Sustainable Energy VOL. 7, NO. 2, June, 2016
- [50] Ikechukwu I., Olusola B., Serkan A. and Arua J. (2016): Performance Comparison of PV and Wind Farm in Four Different Regions of Nigeria, conference paper, 1st ASUP Unwana national conference.
- [51] Oyedepo, S.O (2014), 'Towards achieving energy for sustainable development in Nigeria', Renewable and Sustainable Energy Reviews 34: 255–272
- [52] Esan, A.A (2003), 'Preparedness on Development Green Energy for Rural Income Generation-Nigeria's Country Paper', UNIDO, INSHP/IC SHP, Hangzhou, China June 19-23, 2003.
- [53] Aliyu A. S., Dada J. O., and Adam I. K., (2015): "Current status and future prospects of renewable energy in Nigeria," Renew. Sustain. Energy Rev., vol. 48, pp. 336–346, 2015.
- [54] Wole-Osho I., Bamisile O., Adun H., and Yusuf I. (2014): "Comparison of renewable energy potential in relation to renewable energy policy in ECOWAS countries," in 13th HONET-ICT International Symposium on Smart MicroGrids for Sustainable Energy Sources
- [55] Rajkumar, V. and Khatod, D. K.(2012): "Optimal planning of distributed generation systems in distribution system: A review" Renewable and Sustainable Energy Reviews 16 (2012) 5146–5165, www.elsevier.com/locate/rser

- [56] Abdurrahman, S. H., Yanxia, S. and Zenghui, W. (2020): "Optimization techniques applied for optimal planning and integration of renewable energy sources based on distributed generation: Recent trends", Cogent Engineering, 7:1, 1766394, DOI:10.1080/23311916.2020.1766394
- [57] Lopes, J. A. P, Hatziargyriou, N., Mutale, J., Djapic, P. and Jenkins, N. (2007) "Integrating distributed generation into electric power systems: a review of drivers, challenges and opportunities", Electr Power Syst Res 2007;77(9):1189–203.
- [58] Ochoa, L. F., Padilha-Feltrin, A. and Harrison, G. P. (2006). "Evaluating distributed generation impacts with a multiobjective index," IEEE Trans Power Del., vol. 21, no. 3, pp. 1452–1458, Jul. 2006.
- [59] Ali, E. and Qiang, Y. (2018): "Optimal integration and planning of renewable distributed generation in the power distribution networks: A review of analytical techniques", Applied Energy 210 (2018) 44–59 , www.elsevier.com/locate/apenergy
- [60] Nagpal, M., Plumptre, F., Fulton, R. and Martinich, T.
 G. (2006): "Dispersed Generation Interconnection Utility Perspective", IEEE Transactions on Industry Applications, 42 (3).
- [61] Chandrasekhar, Y., Sydulu, M. and Sailajakumari, M. (2012): "Optimal Placement of Multi DGs in Distribution System with Considering the DG Bus Available Limits", Energy and Power 2012, 2(1): 18-23 DOI: 10.5923/j.ep.20120201.03
- [62] Sa'ed, J. A., Amer, M., Bodair, A., Baransi, A., Favuzza, S. and.Zizzo G (2019): "A Simplified Analytical Approach for Optimal Planning of Distributed Generation in Electrical Distribution Networks", Appl. Sci. 2019, 9, 5446; doi:10.3390/app9245446 www.mdpi.com/journal/applsci
- [63] Rekha, G. P., Murugesh, D. and Anand, L. (2015): "Distributed Generation Technologies", International Journal of Modern Trends in Engineering and Research (IJMTER), 02 (1), www.ijmter.com
- [64] Rani, P. S. (2012): "Optimal Sizing of DG Units Using Exact Loss Formula at Optimal Power Factor", International Journal of Engineering Science and Technology, 2012; 4(9)
- [65] Carpinelli, G., Celli, G., Pilo, F. and Russo, A. (2011): "Distributed Generation Siting and Sizing under Uncertainty", IEEE Porto Power Tech Conference, Porto, Portugal.
- [66] Yuqi, W. (2018): "A Review of Microgrid Research, AIP Conf. Proc. 1971, 040004-1-040004-5", https://doi.org/10.1063/1.5041146, AIP Publishing. 978-0-7354-1678-9/\$30.00
- [67] Molderink, A., Bakker, V., Bosman, M. G. C. and Hurink, J. L. (2010): "Management and Control of Domestic Smart Grid Technology", IEEE Transaction on Smart Grid, 2010, 109-119.
- [68] Luo, L. (2017): "Optimal siting and sizing of distributed generation in distribution systems with PV solar farm utilized as STATCOM (PV-STATCOM)", Applied Energy (2017), http://dx.doi.org/10.1016/j.apenergy.2017.08.165.

- [69] Joydeep M., Mallikarjuna R. V. and Chanan S. (2016):
 "Optimal Deployment of Distributed Generation Using a Reliability Criterion" IEEE Transactions on Industry Applications 2016.
 DOI 10.1109/TIA.2016.2517067,
- [70] Essallah, S., Bouallegue, A. and Khedher, A. (2018):
 "Optimal Sizing and Placement of DG Units in Radial Distribution System", International Journal of Renewable Energy Research, Vol.8, No.1,
- [71] Barker, P. P. and de-Mello, R. W., (2000): "Determining the Impact of Distributed Generation on Power Systems: *Part I* - Radial Distribution Systems", Proc. of *IEEE PES Summer Meeting*, Seattle (USA), 16-20 July 2000, vol. 3, pp. 1645-1656.
- [72] Pepermans, G., Driesen, J., Haeseldonckx, D., Belmans, R. and D' haeseleer, W. (2005): "Distributed generation: definition, benefits and issues", Energy Policy 2005;33: 787–98.
- [73] Ackermann, T., Anderson, G. and Soder, L. (2001):
 "Distributed generation: a definition", Electr Power Syst Res 2001;57(3):195–204.
- [74] El-Khattam, W. and Salama, M. M. A. (2004);
 "Distributed generation technologies, definitions and benefits", Electrc Power System, Res2004; 71 (2):119–28.
- [75] Idoniboyeobu, D. C. and Udoha, E. E. (2018): "Impact of Distributed Generation from Solar Energy on Power System Distribution in Nigeria", IOSR Journal of Electrical and Electronics Engineering (IOSR-JEEE) 13.2 (2018): 32-47.
- [76] Gavin, W. J. (2007): "Distribution System Operation And Planning in the Presence of Distributed Generation Technology", M.Sc Thesis University of Missouri-Rolla
- [77] IEEE 1547. Standard for Interconnecting Distributed Resources with Electric Power Systems; IEEE: New York, NY, USA, 2003; pp. 1–28.
- [78] Prasad H. C., Subbaramaiah K. and Sujatha P.(2019): "Cost-benefit analysis for optimal DG placement in distribution systems by using elephant herding optimization algorithm", renewables: wind, water and solar (2019) 6:2 https://doi.org/10.1186/s40807-019-0056-9
- [79] Lincy G., Ponnavaikko M., and Anselm L. (2018): "Review of optimal siting and sizing techniques for distributed generation in the distribution system", Vol. 10 Issue 4 80-83 https://doi.org/10.31838/ijpr/2018.10.04.013
- [80] Gopiya N. S, Khatod D. K., Sharma M. P. (2016): "Distribution Network Power Loss Minimization by Optimal DG Allocation", IOSR Journal of Electrical and Electronics Engineering (IOSR-JEEE), Volume 11, Issue 5 Ver. II (Sep - Oct 2016), PP 163-170 www.iosrjournals.org
- [81] Adajah Y. Y., Thomas S., Haruna M. S. and Anaza S. O., (2021): "Distributed Generation (DG): A Review", 2021 1st International Conference on Multidisciplinary Engineering and Applied Science (ICMEAS), 2021, pp. 1-5, doi: 10.1109/ICMEAS52683.2021.9692353.

- [82] Moradi M. H., Abedin M., (2012): "A combination of genetic algorithm and particle swarm optimization for optimal DG location and sizing in distribution systems", Electrical Power and Energy Systems, vol. 34, pp. 66–74, 2012.
- [83] Yijia C., Xifan W., Yong L., Yi T., Jianbo X.and Ruixiang F. (2016): "A comprehensive study on low-carbon impact of distributed generations on regional power grids: A case of Jiangxi provincial power grid in China", Renewable and Sustainable Energy Reviews, vol. 53, pp. 766–778, 2016.
- [84] Tuba Gozel, M. Hakan Hocaoglu, (2009): "An analytical method for the sizing and siting of distributed generators in radial systems", Electric Power Systems Research, vol. 79, pp. 912–918, 2009.
- [85] Sambaiah K. S (2018): "A Review on Optimal Allocation and Sizing Techniques for DG in Distribution Systems", International Journal of Renewable Energy Research, Vol.8, No.3, September, 2018
- [86] Keane A, Ochoa LF, Borges CLT, Ault GW, Alarconrodriguez AD, Currie RAF (2013): "State-of-the-art techniques and challenges ahead for distributed generation planning and optimization". IEEE Trans Power Syst 2013; 28:1493–502.
- [87] Theo W. L., Lim J. S., Ho W. S. and Hashim H, Lee C. T. (2017): "Review of distributed generation (DG) system planning and optimization techniques: Comparison of numerical and mathematical modeling methods", Renew Sustain Energy Rev 2017;67:531–73. doi: http://dx.doi.org/10.1016/j.rser.2016.09.063
- [88] Hadidian-Moghaddam M.J., Saber A. N., Mehdi B., and Davood A. (2017): "A multi-objective optimal sizing and siting of distributed generation using ant lion optimization technique", Ain Shams Eng J (2017), http://dx.doi.org/10.1016/j.asej.2017.03.001
- [89] Prem P., Dheeraj K K. (2016) "Optimal sizing and siting techniques for distributed generation in distribution systems: A review" 57 111–130, Renewable and Sustainable Energy Reviews www.elsevier.com/locate/rser
- [90] Benvindo, R., Pereira, Jr., Geraldo, R., da Costa, M., Javier, C., José, R. and Sanches, M. (2015): "Optimal Distributed Generation and Reactive Power Allocation in Electrical Distribution Systems", accepted for inclusion in a future issue of IEEE Transactions on Sustainable Energy 2015

- [91] Hung, D. Q., Mithulananthan, N., Bansal, R. C. (2013): "Analytical strategies for renewable distributed generation integration considering energy loss minimization", Appl Energy 2013; 105:75–85.
- [92] Adefarati, T. and Bansal, R. C. (2017): "Reliability assessment of distribution system with the integration of renewable distributed generation", Appl Energy 2017; 185:158–71.
- [93] Rueda-Medina, A. C. and Padilha-Feltrin, A. (2013): "Distributed generators as providers of reactive power support—a market approach", IEEE Trans Power System 2013;28(1):490–502.
- [94] Jennifer, N. B., Sanya, C., Lauren, M. and Elizabeth, B. (2012). "Power for Development: A Review of Distributed Generation Projects in the Developing World", Annu. Rev. Environ. Resour. 2012.37:107-136., www.annualreviews.org
- [95] Bayod, R. A. A., Mur, A. J., Bernal-Agustín, J. L., Yusta, L. J. M. and Domínguez, J. A. (2005). "Definitions for Distributed Generation: a revision", Navarro1, RE&PQJ, 1(3), March 2005, https://doi.org/10.24084/repqj03.295
- [96] Poudineh, R. and Jamasb, T. (2014). "Distributed generation, storage, demand response and energy efficiency as alternatives to grid capacity enhancement", Energy Policy, vol. 67, p. 222-231, 2014.
- [97] Brown, R. E., (2002). "Modeling the reliability impact of distributed generation," in Proc. 2002 IEEE Power Engineering Society Summer Meeting, vol. 1, pp. 442-446.
- [98] Hadjsaid, N., Canard, J. F. and Dumas, F. (1999). "Dispersed generation impact on distribution networks," IEEE Computer Applications in Power, vol. 12, no. 2, pp. 22-28, Apr. 1999.
- [99] El-Khattam, W., Hegazy, Y. and Salama, M. (2005). "An integrated distributed generation optimization model for distribution system planning," IEEE Trans. Power Syst., 20(2), 1158–1165.
- [100]Maurizio, D., Davide, F., Marco, M. and Gabriele, M. (2014). "Distributed Generation Integration in the Electric Grid: Energy Storage System for Frequency Control", Hindawi Publishing Corporation, Journal of Applied Mathematics, Volume 2014, Article ID 198427, http://dx.doi.org/10.1155/2014/198427